

Generator set data sheet



Model: C2000 D5

Frequency: 50 Hz
Fuel type: Diesel


| Spec sheet: | SS17-CPGK |
|-----------------------|------------|
| Noise data sheet: | ND50-OSHHP |
| Airflow data sheet: | AF50-HHP |
| Derate data sheet: | DD50-OSHHP |
| Transient data sheet: | RTF |

| | Standby kVA (kW) | | | Standby Prime | | | | |
|------------------|---------------------|------|------|---------------|---------|------|------|------|
| Fuel consumption | | | | kVA (kW) | | | | |
| Ratings | 2063 (1 | 650) | | | 1875 (1 | 500) | | |
| Load | 1/4 | 1/2 | 3/4 | Full | 1/4 | 1/2 | 3/4 | Full |
| US gph | 32.2 | 54.9 | 79.2 | 107.1 | 29.5 | 50.2 | 71.3 | 95.7 |
| L/hr | 122 | 208 | 300 | 406 | 112 | 190 | 270 | 363 |

| Engine | Standby rating | Prime rating |
|--------------------------------|--------------------------|--------------------------|
| Engine manufacturer | Cummins | |
| Engine model | QSK60-G3 | |
| Configuration | Cast iron, 60° V16 cylir | nder |
| Aspiration | Turbocharged and low | temperature after-cooled |
| Gross engine power output, kWm | 1790 | 1615 |
| BMEP at set rated load, kPa | 2379 | 2144 |
| Bore, mm | 159 | |
| Stroke, mm | 190 | |
| Rated speed, rpm | 1500 | |
| Piston speed, m/s | 9.5 | |
| Compression ratio | 14.5:1 | |
| Lube oil capacity, L | 378 | |
| Overspeed limit, rpm | 1725 ±50 | |
| Regenerative power, kW | 146 | |
| Governor type | Electronic | |
| Starting voltage | 24 Volts DC | |

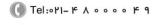
Fuel flow

| Maximum fuel flow, L/hr | 1515 | |
|---------------------------------------|------|--|
| Maximum fuel inlet restriction, mm Hg | 203 | |
| Maximum fuel inlet temperature, °C | 70 | |











| Air | Standby rating | Prime rating |
|---|----------------|--------------|
| Combustion air, m³/min | 135 | 129 |
| Maximum air cleaner restriction, kPa | 6.2 | |
| Exhaust | | |
| Exhaust gas flow at set rated load, m ³ /min | 332 | 306 |

| Exhaust gas flow at set rated load, m³/min | 332 | 306 |
|--|-----|-----|
| Exhaust gas temperature, °C | 440 | 415 |
| Maximum exhaust back pressure, kPa | 6.7 | |

Standard set-mounted radiator cooling

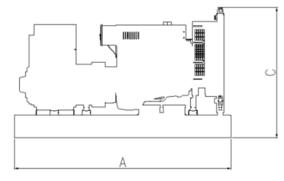
| Ambient design, °C | 40 | | | |
|---|-------|----|-------|--|
| Fan load, kW _m | 33 | 33 | | |
| Coolant capacity (with radiator), L | 456 | | | |
| Cooling system air flow, m³/sec @ 12.7 mm H ₂ O | 26.4 | | | |
| Total heat rejection, Btu/min | 48925 | | 44125 | |
| Maximum cooling air flow static restriction mm H ₂ O | 12.7 | | | |

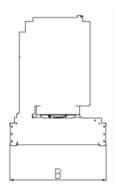
ts represent a set with standard features. See outline drawing for weights of other configurations.

| Weights* | Open | Enclosed | 1 |
|---------------------------------------|-----------------|----------|--------|
| Pimensions Initially weight kas | Length 14880 | wiath | Height |
| Start weight kgs | 91755 | 2286 | 2537 |
| ∗ երբվրsed set standard dimensions mm | RTF | RTF | RTF |

Genset outline

Open set





Outlines are for illustrative purposes only. Please refer to the genset outline drawing for an exact representation of this model.



Alternator data

| Connection | Temp rise ^o C | Duty | Alternator | Voltage |
|--------------|--------------------------|------|------------|---------------|
| Wye, 3-phase | 150/125 | S/P | PI734F | 380-440 V |
| Wye, 3-phase | 105* | Р | P1734G | 380-440 V |
| Wye, 3-phase | 105/80 | S/P | MVSI804R | 3300 V |
| Wye, 3-phase | 125/105 | S/P | HVSI804R | 6300-6600 V |
| Wye, 3-phase | 125/105 | S/P | HVSI804R | 10500-11000 V |

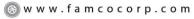
^{*}Option available only through ETO (Engineering to Order)

Ratings definitions

| Emergency Standby Power (ESP): | Limited-Time Running Power (LTP): | Prime Power (PRP): | Base Load (Continuous) Power (COP): |
|---|--|---|--|
| Applicable for supplying power to varying electrical load for the duration of power interruption of a reliable utility source. Emergency Standby Power (ESP) is in accordance with ISO 8528. Fuel stop power in accordance with ISO 3046, AS 2789, DIN 6271 and BS 5514. | Applicable for supplying power to a constant electrical load for limited hours. Limited Time Running Power (LTP) is in accordance with ISO 8528. | Applicable for supplying power to varying electrical load for unlimited hours. Prime Power (PRP) is in accordance with ISO 8528. Ten percent overload capability is available in accordance with ISO 3046, AS 2789, DIN 6271 and BS 5514. | Applicable for supplying power continuously to a constant electrical load for unlimited hours. Continuous Power (COP) is in accordance with ISO 8528, ISO 3046, AS 2789, DIN 6271 and BS 5514. |

Formulas for calculating full load currents:

| Three phase output | Single phase output |
|----------------------|-------------------------------|
| kW x 1000 | kW x SinglePhaseFactor x 1000 |
| Voltage v 1 73 v 0 8 | Voltage |





@famco_group

